Indian J Lepr 2021, 93 : 349-360 © Hind Kusht Nivaran Sangh, New Delhi

http://www.ijl.org.in

**Original Article** 

# Dermatology Life Quality Index and Social Stigma among Patients of Hansen's Disease

RG Chaudhary<sup>1</sup>, AR Changhulani<sup>2</sup>, SD Malhotra<sup>3</sup>, NR Parikh<sup>4</sup>, MJ Shah<sup>5</sup>, AR Chaudhary<sup>6</sup>, AR Chaudhary<sup>7</sup>

Received : 18.09.2020

Accepted : 06.07.2021

The chronic nature of Hansen's disease causes long term physical and social effects on the lives of patients and their families. Religious, cultural, and social beliefs about Hansen's transformation and disability lead to the stigma that has a major effect on patients' lives. The quality of life of a person affected with leprosy/Hansen's disease (PAL) declines rapidly. The present study aims to evaluate the Quality of Life (QOL) and measure various aspects of stigma in Hansen's disease. This study aims to evaluate the Dermatology Life Quality Index (DLQI) and Evaluation of Social status in patients of Hansen's disease (PAL) using the Stigma Assessment and Reduction of Impact (SARI) scale in patients presenting to the outpatient department. This Prospective, Observational study of 2 months duration involved PAL attending the Dermatology outdoor department. QOL and Social Status of PAL in society were assessed by the Dermatology Life Quality Index (DLQI) and Stigma Assessment and Reduction of Impact (SARI) Questionnaire, respectively. SARI scale is developed to measure various aspects of the stigma of PAL. Findings indicated that out of 35 PAL, 43% (15) had an extremely large impact on their quality of life followed by 37.3% (13) had a very large impact on their quality of life, followed by 14.1% (5) having a moderate impact and 5.6% (2) had no effect at all on their quality of life. According to SARI scale mean score for Internalized Stigma was 3.86±3.28 suggesting that Internalized stigma was more prominent, followed by Disclosure Stigma (mean score=2.49±3.10) which was next followed by Experienced stigma (mean score=1.26±2.63) and finally Anticipated Stigma (0.66±1.69). The total means score for all four domains was 8.26. According to the Pearson's correlation value, there was a negative correlation between the quality of life and impact on social stigma in our study. (R = -0.265). Based on the findings, it was concluded that stigma and associated psychosocial problems appear to be common in Hansen's disease that significantly affect the quality of life (QOL) of Hansen's disease patients.

Keywords : Hansen's Disease, Stigma, Quality of Life, QOL, SARI Scale

## Introduction

Hansen's disease is a chronic infectious communi-

cable disease caused by *Mycobacterium leprae*, which poses a great risk of permanent physical

- <sup>1</sup>\* Dr. Raju Gisaram Chaudhary, Professor & Head, Department of Dermatology
- <sup>2</sup>\* Anjali Rajesh Changhulani, 3rd Year MBBS Student
- <sup>3</sup>\* Dr. Supriya Dipak Malhotra, Professor & Head, Department of Pharmacology
- $^{4*}\,$  Dr. Nehal Rajeshkumar Parikh,  $3^{
  m rd}$  Year Resident, Department of Pharmacology
- <sup>5</sup>\* Dr. Malhar Jaydeep Shah, 3<sup>rd</sup> Year Resident, Department of Dermatology
- <sup>6</sup># Abhishek Rajubhai Chaudhary, 3<sup>rd</sup> Year MBBS Student
- <sup>7</sup># Abhijeet Raju Chaudhary 2<sup>nd</sup> Year MBBS Student
- \* Smt NHL Municipal Medical College, Ahmedabad, Gujarat-380006, India
- # GMERS Medical College, Sola, Ahmedabad, Gujarat-380006, India

Corresponding Author : Dr. Raju Gisaram Chaudhary Email: abhijeetraju@yahoo.co.in

disability. Hansen's disease creates a serious public health concern due to its impact on the wellbeing of affected people. People affected with Hansen's diseases are often stigmatised. Health-related stigma can have a serious effect on the affected person and their family members (Dadun et al 2017 a & b).

The attribute as the source of discreditation is the classic definition of stigma by Goffman (Goffman 1963). Once stigma is established, social stigma manifests in a myriad of conceptually distinct stigma-related processes. Stereotyping, prejudice and discrimination are the major foundations of social stigma. Structural inequalities at laws, policies, religions and other institution structures are constructed in ways that reflect the rights, freedom and resources of the stigmatised person and that prevent stigmatised groups from fully participating in society and perpetuate social stigma.

Stigma-related stress is an experience of for stigmatised groups and individuals that exists as acute and chronic discrimination, expectations of rejection, management and concealment of stigma and internalised stigma, which ranges from very distal to the self and perpetuated by outside social sources. Social stress makes an individual to adopt changes intra-personally, interpersonally or in his or her environment. Generally, stigma-related stress is a negative force in the lives of stigmatised groups and individuals and can result in a number of negative mental health, physical health, performance and relational outcomes (Frost 2011).

Hansen's disease and its visible deformities contribute to intense social stigma and social discrimination of the patients (Tiwary et al 2011). Hansen's disease not only affects patient's economies but also creates psychosocial burdens in the community. Hansen's disease and its stigma have a major effect on a patient's life affecting marriage, interpersonal relationships, employment and social interactions (van Brakel et al 2014). Deprivation of social amenities and facilities in the community and the status of the lower livelihood affect their quality of life. Such patients are marginalised in their community, and deprived of citizenship and individual rights (Sermrittirong et al 2015). In some cultures, the word leprosy is used as a curse word in their conversation. Hansen's disease patients were forced to leave homes; some were admitted to asylums or sanatoriums. Large numbers of PAL beg on the places of worship (Raju & Kopparty 1995).

Hansen's disease has been seen as the epitome of stigmatisation. The quality of life of such affected individual's declines rapidly.

DLQI most frequently used method for evaluating the quality of life for patients with different skin conditions was created by Andrew Y Finlay and Gul Karim Khan (Finlay & Khan 1994). DLQI consists of 10 questions covering the following topics: symptoms, embarrassment, shopping and home care, clothes, social and leisure, sport, work or study, close relationships, sex, treatment, and each question refer to the impact of skin diseases on the patient's life over the previous week. A comprehensive, reliable and valid stigma measurement tool, Stigma Assessment and Reduction of Impact (SARI) project, was developed by van Brakel (Dudan 2017 a). This scale is useful to identify target areas of the high level of stigma and to increase insight into which type of stigma is most prevalent. SARI questionnaire can measure the various dimensions of Hansen's disease stigma quantitatively. It consists of total 21 questions for measuring four domain of social stigma; Experienced stigma (8 items), Internalised stigma (6 items), Perceived stigma (4 items) and Disclosure concerns (4 items) and scored on the Likert scale (always, often, rarely, sometimes

#### and don't know).

As per World Health Organization (WHO 2019) 202256, new cases of Hansen's disease were reported in 2019. Every year, over 200,000 such cases are detected globally, and India accounts for more than half of these. Global leprosy (Hansen's disease) strategy 2021-2030 has a long term vision of zero leprosy: zero infection and disease, zero disability, zero stigma and discrimination (WHO 2019).

The present study aims at evaluating the quality of life and assess the type of stigma by using the Dermatology Life Quality Index (DLQI) and Stigma Assessment and Reduction of Impact (SARI), respectively.

#### Material and Methods

This prospective observational study has used the following inclusion and exclusion criteria :

#### **Inclusion Criteria**

 Patients who are willing to give their informed consent  All diagnosed leprosy patients attending Dermatology OPD and agreeing to answer questions related to their Quality of life

#### **Exclusion Criteria**

- Patients who are not willing to give their informed consent
- Patients age <18 years

#### Methodology

A total of thirty-five confirmed cases of Hansen's disease, on treatment or released after treatment were enrolled in the present study. The study was done at a tertiary care teaching hospital. The data collection was done after the Institutional Review Board approval. Written Informed Consent was taken from all the patients in their vernacular language. The aims and objectives of the study were explained to all the subjects. The information was recorded and kept secret from each other. Demographic data like name, age & sex, along with details of clinical examination which included the deformities recorded as per case

#### Annexure 1 : Dermatology Life Quality Index (DLQI) Score

- 1. Over the last week, how itchy, sore, painful or stinging has your skin been?
- 2. Over the last week, how embarrassed or self-conscious have you been because of your skin?
- 3. Over the last week, how much has your Skin interfered with you going **shopping** or looking after your **home** or **garden**?
- 4. Over the last week, how much has your Skin influenced the clothes you wear?
- 5. Over the last week, how much has your Skin affected any social or leisure activities?
- 6. Over the last week, how much has your skin made it difficult for you to do any sport?
- 7. Over the last week, has your skin prevented you from **working** or **studying**?
- If No, over the last week how much has your skin been a problem at **work** or **studying**?
- 8. Over the last week, how much has your skin created problems with your **partner** or any of your **close friends** or **relatives**?
- 9. Over the last week, how much has your skin caused any sexual difficulties?
- 10. Over the last week, how much of a problem has the **treatment** for your skin been, for example by making your home messy, or by taking up time?

record form. This data was collected for the duration of 2 months from June-July 2019 (ICMR Reference ID 2019-05422).

The present study used two validated questionnaires, Dermatology Life Quality Index (DLQI) and Stigma Assessment and Reduction of Impact (SARI) - to analyse the psychosocial impact and the effect on professional life due to the skin disease. Questionnaires of both tools were simple for the patient to comprehend and were selfexplanatory.

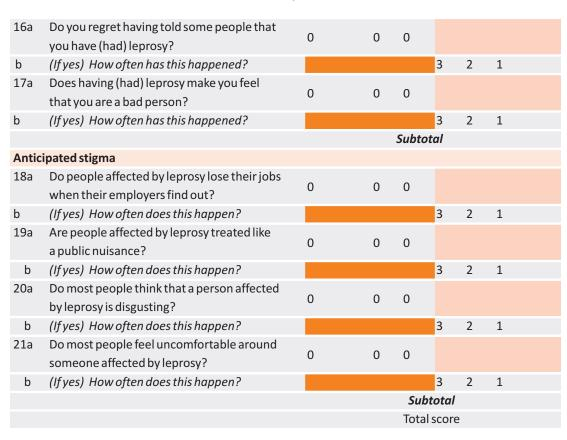
Quality of Life was assessed by the Dermatology Life Quality Index (DLQI) (Annexure 1). It is a simple 10 question validated questionnaire that examines the effect of the skin problem on the patient's social and work life in the past one week (Finlay & Khan 1994). The questionnaire was available in three vernacular languages; Hindi, Gujarati & English. It was self-explanatory and handed to the patient for filling. The Social Stigma of the patient was assessed by the Stigma Assessment and Reduction of Impact (SARI) Questionnaire (Annexure 2). This questionnaire included 21 questions for measuring four domains of social stigma; experienced stigma (7 items), internalised stigma (6 items), anticipated or perceived stigma (4 items) and disclosure concerns (4 items) and scored in the Likert scale (always, often, rarely, sometimes and don't know). The first question asks whether something has occurred to them. The response options are: 1) 'no', 2) 'yes', 3) 'don't know, and 4) 'not relevant. If the answer is 'yes', a second question is asked about the frequency of occurrence. The response options are: 1) 'always/ often' (score 3), 2) 'sometimes' (score 2), and 3) 'rarely/once' (score 1). The minimum total score is 0, and the maximum total score is 66. It interprets more the score the stigma felt by the patient is more (Dadun et al 2017 a).

Annexure 2 : Applica	tion of SA	RI scale
----------------------	------------	----------

	SARI Stigma Scale v.1.1 (based on the Berger HIV stigma scale)	No	Yes	Don't know	Not Relevant	Always / Often	Sometimes	Rarely / once	Score
Expe	rienced stigma								
1a	Do some people who know you have (had) leprosy keep more distance from you?	0		0	0				
b	(If yes) How often has this happened?					3	2	1	
2a	Do people you care about stop contacting you after learning you have (had) leprosy?	0		0	0				
b	(If yes) How often has this happened?					3	2	1	
3a	Did you lose friends by telling them you have (had) leprosy?	0		0	0				
b	(If yes) How often has this happened?					3	2	1	
4a	Do people avoid touching you once they know you have (had) leprosy?	0		0	0				

b	(If yes) How often has this happened?				3	2	1	
5a	Have people physically backed away from you when they learn you have (had) leprosy?	0	0	0				
b	(If yes) How often has this happened?				3	2	1	
6a	Do people seem afraid of you once they learn you have (had) leprosy?	0	0	0				
b	(If yes) How often has this happened?				3	2	1	
7a	Do you feel set apart and isolated from the							
	community since learning you have (had)							
	leprosy?	0	0	0				
b	(If yes) How often has this happened?				3	2	1	
				Subt	otal			
Disclo	osure concerns							
8a	Are you careful who you tell that you have (had) leprosy?	0	0	0				
b	(If yes) How often are you careful?				3	2	1	
9a	Do you feel the need to hide your leprosy	0	0	0				
b	(If yes) How often do you feel the need to hide your status?				3	2	1	
10a	Do you believe telling someone you have (had) leprosy is risky?	0	0	0				
b	(If yes) How often do you believe it is risky?				3	2	1	
11a	Do you worry that people may judge you when they hear you have (had) leprosy?	0	0	0				
b	(If yes) How often do you worry about this?				3	2	1	
				Subt	otal			
Inter	nalised stigma							
12a	Do you feel guilty because you have (had) leprosy?	0	0	0				
b	(If yes) How often has this happened?				3	2	1	
13a	Do you feel you are not as good a person as others because you have (had) leprosy?	0	0	0				
b	(If yes) How often has this happened?				3	2	1	
14a	Are you embarrassed that you have (had) leprosy?	0	0	0				
b	(If yes) How often has this happened?				3	2	1	
15a	Does having (had) leprosy make you feel unclean?	0	0	0				
b	(If yes) How often has this happened?				3	2	1	

#### Chaudhary et al



The analysis was carried out by using SPSS23. Correlation between QOL and Social Stigma was estimated using Pearson's correlation coefficient.

### Results

#### **Profile of Respondents**

A total of 35 PAL visiting the dermatology department who fulfilled the inclusion criteria were enrolled in present study. The mean age of PAL in our study was 41.2 ± 15.38 years. The highest number of these PAL belonged to age group of 21-30 years (9 PAL). 83% of male predominance was seen. In present study 65.71% PAL belong to lower socio-economical status. (Kuppuswamy 1981) Out of the total 35 patients 63% (22 PAL) were married, 26% (9 PAL) were single and 11% (4 PAL) were divorced.

#### Types of Hansen's Disease

Out of 35 PAL 63% (22 PAL) were suffering from lepromatous leprosy, 26% (9 PAL) were suffering from borderline lepromatous leprosy, 11% (4 PAL) were suffering from borderline lepromatous leprosy. In our study, we have also observed Grade 2 deformities in 25(71.42%) of PALs.

## **Duration of Illness**

Out of the total 35, 6 PAL were suffering from the disease for less than 6 months. 23 PAL were suffering from the disease from 6 months to 2 years, 5 were suffering from the disease from 2.5 years to 4 years, and only 1 PAL was suffering the disease for more than 4 years.

### **Quality of Life Assessment**

Out of the 35 PAL in our study, 43% (15 PAL) had an

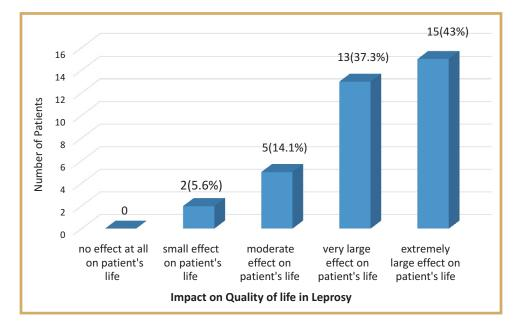


Fig. 1 : Quality of life according to DLQI Score (N=35)

## Table 1 : Internalised Stigma

	NO	YES
Do you feel guilty because you have (had) leprosy?	(45.71%)16	(54.28%)19
Do you feel you are not as good a person as others because		
you have (had) leprosy?	(74.28%)26	(25.71%)9
Are you embarrassed that you have (had) leprosy?	(60%)21	(40%)14
Does having (had) leprosy make you feel unclean?	(60%)21	(40%)14
Do you feel set apart and isolated from the community since		
learning you have (had) leprosy?	(88.57%)31	(11.42%)4
Does having (had) leprosy make you feel that you are a bad person	(80%)28	(20%)7

### Table 2 : Disclosure Stigma

	NO	YES
Are you careful who you tell that you have (had) leprosy?	(60%)21	(40%)14
Do you feel the need to hide your leprosy status?	(88.57%)31	(11.42%)4
Do you believe telling someone you have (had) leprosy is risky?	(74.28%)26	(25.71%)9
Do you worry that people may judge you when they hear you	(74.28%)26	(25.71%)9
have (had) leprosy?		

## Chaudhary et al

# Table 3 : Experienced Stigma

	NO	YES
Do some people who know you have (had) leprosy keep more	(85.71%)30	(14.28%)5
distance from you?		
Do people you care about stop contacting you after learning you	(85.71%)30	(14.28%)5
have (had) leprosy?		
Did you lose friends by telling them you have (had) leprosy?	(100%)35	0
Do people avoid touching you once they know you have (had)	(85.71%)30	(14.28%)5
leprosy?		
Do people have physically back away from you when they learn you	(94.28%)33	(5.71%)2
have (had) leprosy?		
Do people seem afraid of you once they learn you have (had)	(94.28%)33	(5.71%)2
leprosy?		
Do you feel set apart and isolated from the community since	(97.14%)34	(2.85%)1
learning you have (had) leprosy?		

# Table 4 : Anticipated Stigma

	NO	YES
Do people affected by leprosy lose their jobs when their employers find out?	(88.57%)31	(11.42%)4
Are people affected by leprosy treated like a public nuisance?	(97.14%)34	(2.85%)1
Do people think that a person affected by leprosy is disgusting?	(94.28%)33	(5.71%)2
Do people feel uncomfortable around someone affected by leprosy?	(85.71%)30	(14.28%)5

# Table 5 : Mean DLQI with Gender and type of leprosy

Gender and Type of Leprosy		DLQI Scor	e
		Mean	SD
Gender	Male	18.65	7.87
	Female	18.29	7.68
Disease	borderline lepromatous	23.75	7.08
	borderline tuberculoid	21.33	4.06
	Lepromatous	16.63	8.63

# Table 6 : Spearman's Rho Correlation

			Total Stigma Score
Spearman's rho p	Total DLQI	<b>Correlation Coefficient</b>	272
		Sig. (2-tailed)	.113

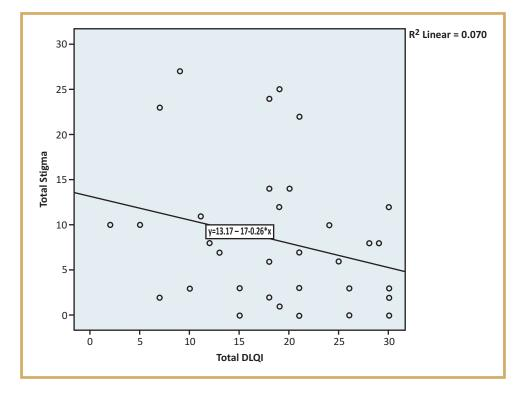


Fig. 2 : Correlation between QOL and Impact on Social Stigma

extremely large impact on their quality of life, followed by 37.3% (13 PAL) who had a very large impact on their quality of life, followed by 14.1% (5 PAL) had a moderate impact on their quality of life, followed by 5.6% (2 PAL) having no effect at all on their quality of life. (Fig. 1)

# Social Stigma Assessment According to SARI scale

According to SARI scale mean score for Internalized Stigma was 3.86±3.28 (Table 1), which suggests that internalised stigma was maximum, followed by Disclosure Stigma (mean score = 2.49±3.10) (Table 2), next followed by Experienced stigma (mean score=1.26±2.63) (Table 3) followed by Anticipated Stigma (0.66±1.69) (Table 4).

## DLQI Scores in Relation to Gender and Type of Leprosy

Findings of DLQI scores in relation to gender and type of leprosy are summarized in Table 5. While gender had negligible relationship with these scores, the type of leprosy appeared to have marginal effect.

# Correlation between Quality of life (QOL) and Social Stigma

There was a negative correlation between the quality of life and impact on social stigma in our study according to Spearman's Rho correlation value. ( $\rho$ =-0.272) as shown in Table 6 and Fig. 2. This suggests that QoL degraded with increasing impact on social stigma.

### Discussion

Hansen's disease is known to have the potential to cause permanent and progressive physical disability creates a serious public health concern due to its impact on the wellbeing of PALs. Visible deformities and disabilities with religious, cultural and social beliefs about Hansen's disease impact the social stigma and discrimination against some person affected with Hansen's disease.

Social stigma and discrimination are important factors that cause social exclusion of people affected with Hansen's disease from the community and cause deprivation of their citizenship and individual rights. Fear of acceptance by society and lack of understanding of the cause of the disease has led to a great impact on the person's quality of life. QoL includes domains that are related to physical, mental, emotional, social functioning, and the social context in which people live (Yadav 2011). Comprehensive understanding of these aspects is essential to estimate the impact of leprosy on QoL.

Leprosy related social stigma and discrimination are the crucial factors that cause social exclusion of leprosy-affected people from the community and cause deprivation of their social and individual rights despite all the progress on treatment, prevention of disabilities, and mass awareness programs to minimize the exclusion and stigmatization against Hansen's disease affected people. Our study found that a significantly large number (19/35, 54.28%) of people felt guilty for their leprosy status. Similarly, 14 (40%) PALs reported feeling embarrassed that they have (had) leprosy. Many PAL, 14 (40%) still feel careful and concerned while disclosing that they have leprosy. Although, our study findings also suggest that a sizeable proportion of PAL have broader acceptance in their family and social surroundings and self-awareness about their condition. 21 (60%) PAL reported no feeling of being unclean, and 31 (88.57%) had no sense of being set apart or isolated in their social and community life. A large number 31 (88.57%) doesn't feel the need to hide their illness, and not a single PAL lost a close friend due to his leprosy positive status. However, a few aspects such as gender, age, and area of residence still play a vital role in the experience of stigma and treatmentseeking behaviour. In the present study, 29 (83%) male PAL came out to seek treatment compared to lower proportion of female PALs; these findings are consistent with the previous research. Singh et al (2009) reported 3:1 male predominance in Hansen's disease in other parts of India. Gender issues have been considered important by others also in leprosy-affected communities (Dijkstra et al 2017). It is also known that women are disproportionally affected by the consequences of leprosy-related stigma. In another study female PAL feared disease more than males (Voorend et al 2011).

The manifestations of stigma and the psychological and socioeconomic impacts have been shown to have a significant effect on the quality of life (QoL) of PAL. In the present study, 43% (15 PAL) had a significant impact on their quality of life, followed by 37.3% (13 PAL) had a very large impact on their quality of life, followed by 14.1% (5 PAL) had a moderate effect on their quality of life whereas 5.6% (2 PAL) did not affect at all on their quality of life. (Fig. 1). These findings are consistent with the previous studies (Mankar et al 2011, Govindharaj et al 2018).

The stigma is mainly due to the deformity and disfigurement seen among the Hansen's disease patients. In our study, we also observed visible deformities in 25 (71.42%) PAL. People with Hansen's disease with more visible deformities faced more stigma than those with less visible deformities (Boku et al 2010). Persons with leprosy-related disabilities reported a lower

quality of life than those without disabilities (Joseph & Rao 1999). However, the impact of disabilities can be reduced by timely voluntary disclosures as done by most of the participants of our study.

A person stigmatised by Hansen's disease may internalise the negative attitudes (Stevelink et al 2012) and feelings, maladaptive behaviour, identity transformation and stereotype. In the present study internalized stigma was most dominant which was followed by disclosure stigma, experienced stigma and anticipated stigma in this order. Stigma can result in discontinuation of treatment, delayed presentation of symptoms, and refusal of proper treatment that significantly impacts the health of the person affected with Hansen's disease. Livingston & Boyd (2010) defined such attitude and feeling as internalised or self-stigma, which is perhaps the universal form of Hansen's stigma that impacts mental wellbeing, social participation, and quality of life, similar to the stigma experienced in the form of discrimination (Stevelink et al 2012).

Sources of stigmatisation and disease condition of the affected person are two major aspects of stigma assessment (Weiss 2008). Sources of stigmatisation may be community persons or health workers but may also be discriminatory laws, policies, or practices. These aspects need due attention.

Persons affected by Hansen's disease have multiple feelings of fear, anxiety and sorrow when first diagnosed. The psychological impact of the diagnosis 'leprosy' can be severe and may lead to depression and even suicide or attempted suicide, as documented by many investigators (Tsutsumi et al 2007). Relationships with a marital partner, friends, and neighbours can also be disturbed, leading the affected person to loneliness and isolation (Lusli et al 2015). Present study shows self stigma may be much more serious problem rather than real stigma at community level. Socio-behavioural studies with adequate sample size need to focus on positive and negative influences.

### Conclusion

The present study shows that Internalized stigma is the most widespread form of stigma among persons affected by leprosy, followed by Disclosure Stigma, Experienced stigma and Anticipated Stigma. The present study also concludes that QoL in PALs degrades with an increased impact on social stigma in persons affected with Hansen's disease.

Social Stigma leads to a huge range of adverse effects on the quality of life of a person affected with Hansen's disease. Implementation of Various interventions will be essential for addressing or preventing the negative impact of social stigma, with goal of improving the mental wellbeing and social participation of person affected with Hansen's disease.

#### Acknowledgement

This work was carried out as a part of an ICMR STS project (Reference ID 2019-05422) of AR Changhulani. Support and opportunity from ICMR is gratefully acknowledged.

#### References

- Boku N, Lockwood DN, Balagon MV et al (2010). Impact of the diagnosis of leprosy and of visible impairments amongst people affected by leprosy in Cebu, the Philippines. *Lepr Rev.* 81(2): 111-120.
- 2. Dadun D, Peters RMH, van Brakel WH et al (2017a). Cultural validation of a new instrument to measure leprosy-related stigma: the SARI Stigma Scale. *Lepr Rev.* **88(1)**: 23-42.
- Dadun D, van Brakel WH, Peters RMH et al (2017 b) Impact of socio-economic development, contact and peer counselling on stigma against persons affected by leprosy in Cirebon, Indonesia a randomised controlled trial. *Lepr Rev.* 88(1): 2-22.

#### Chaudhary et al

- Dijkstra JIR, van Brakel WH, van Elteren M (2017). Gender and leprosy-related stigma in endemic areas: a systematic review. *Lepr Rev.* 88: 419-440.
- Frost DM (2011). Social stigma and its consequences for socially stigmatized. Soc Persona Psych Compass. 5(11): 824-839.
- Finlay AY, Khan G (1994). Dermatology Life Quality Index (DLQI) - a simple practical measure for routine clinical use. *Clin Exp Dermatol.* **19(3)**: 210-216.
- Goffman E (1963). Stigma: Notes on the Management of Spoiled Identity, New york: Simon & Schuster, Inc.
- Govindharaj P, Srinivasan S, Darlong J (2018). Quality of life of people affected with leprosy disability living in Purulia, West Bengal. *Int J Health Sci Res.* 8: 221-225.
- Joseph GA, Rao PS (1999). Impact of leprosy on the quality of life. *Bull World Health Organ.* 77: 515-517.
- Kuppuswamy B (1981). Manual of Socioeconomic Status (Urban) 1st ed. Manasayan, Delhi, pp. 6672.
- 11. Livingston JD, Boyd JE (2010). Correlates and consequences of internalized stigma for people living with mental illness: a systematic review and meta-analysis. *Soc Sci Med.* **71**: 2150-2161.
- Lusli M, Zweekhorst MBM, Miranda-Galarza B et al (2015). Dealing with stigma: experiences of persons affected by disabilities and leprosy. *Biomed Res Int.* 2015: 261329 https://doi.org/ 10.1155/2015/261329.
- Mankar M, Joshi S, Velankar D et al (2011). A comparative study of the quality of life, knowledge, attitude and belief about leprosy disease among leprosy patients and community members in Shantivan Leprosy Rehabilitation centre, Nere, Maharashtra, India. J Glob Infect Dis. 3: 378-382.
- Raju MS, Kopparty SN (1995). Impact of knowledge of leprosy on the attitude towards leprosy patients: a community study. *Indian J Lepr.* 67(3): 259-272.

- 15. Sermrittirong S, van Brakel WV, Kraipui N et al (2015). Comparing the perception of community members towards leprosy and tuberculosis stigmatisation. *Lepr Rev.* **86**: 54-61.
- Singh S, Sinha AK, Banerjee BG et al (2009). Participation level of the leprosy patients in society. *Indian J Lepr.* 81: 181-187.
- 17. Stevelink SAM, Wu IC, Voorend CG et al (2012). The psychometric assessment of internalized stigma instruments: a systematic review. *Stigma Res Action.* **2**:100-118.
- Tiwary PK, Kar HK, Sharma PK et al (2011). Epidemiological trends of leprosy in an urban leprosy centre of Delhi: a retrospective study of 16 years. *Indian J Lepr.* 83(4): 201-208.
- 19. Tsutsumi A, Izutsu T, Islam AM et al (2007). The quality of life, mental health, and perceived stigma of leprosy patients in Bangladesh. *Soc Sci Med.* **64**: 2443-2453.
- van Brakel WH, Miranda Galarza B (2014). Infectious diseases: A case study of leprosyrelated stigma. In : The stigma of disease and disability: Understanding causes and overcoming injustices (Corrigan PW, Ed)). American Psychological Association, pp139-164. https://doi.org/ 10.1037/14297-008.
- Voorend CG, Angermeyer M, Fuzikawa P et al (2011). Guide 2: How to assess health-related stigma. Guidelines to reduce stigma, 1<sup>st</sup> ed. ILEP and NLR, London/Amsterdam.
- Weiss MG (2008). Stigma and the Social Burden of Neglected Tropical Diseases. *PLoS Negl Trop Dis.* 2(5): e237 https://doi.org/10.1371/journal.pntd. 0000237.
- 23. World Health Organisation (2019). Leprosy WHO Response. [online] Available from: https://www. who.int/news-room/fact-sheets/detail/leprosy.
- 24. Yadav SP (2011). Community Attitudes towards Leprosy Affected Persons. *J Commun Dis.* **43(3)**: 201-207.

**How to cite this article :** Chaudhary RG, Changhulani AR, Malhotra SD et al (2021). Dermatology Life Quality Index and Social Stigma among Patients of Hansen's Disease. *Indian J Lepr.* **93**: 349-360.